

Product Family: **VENUS** 

### **Contents**

1	VENUS/NA	Narrow Beam	Pag. 2
2	VENUS/ME	Medium Beam	Pag. 3
3	VENUS/EL	Elliptical Beam	Pag. 4
4	VENUS/EL90	Elliptical Beam	Pag. 5
5	Venus Elliptical Output		Pag. 6
6	Sample Kit - KITVENUS		Pag. 7
7	KFP60 - PCB for Testing		Pag. 8
8	<b>Assembly Specifications</b>		Pag. 9
9	Packaging		Pag. 10
10	Materials / Use and Mai	ntenance / Disclaimer	Pag. 11

Linear optical system for Mid-Power LEDs. Pitch: 24.58mm, dimensions: 295.05mm x 16.04mm side. Arranged in modules of 3 optics each, adjustable in size thanks to thinner interruption points each module. Made of optical grade PMMA.

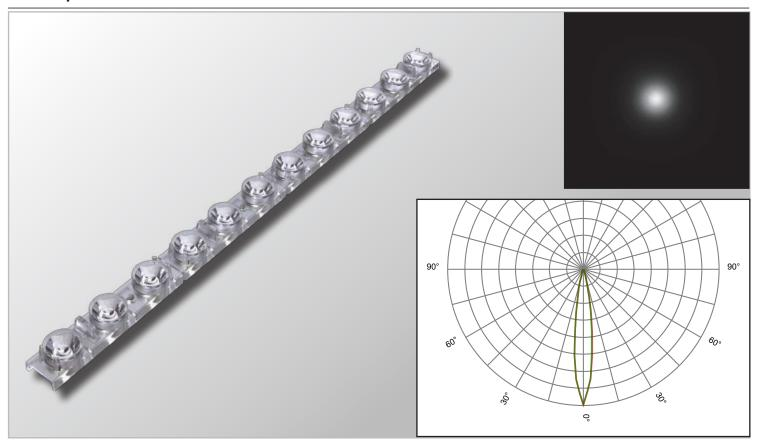
Beam angles: Narrow, Medium, Elliptical.



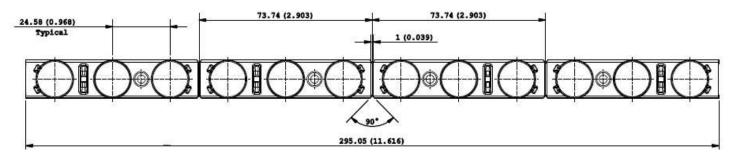


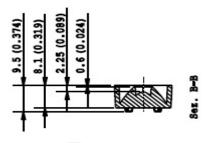


## **VENUS/NA - Narrow Beam**



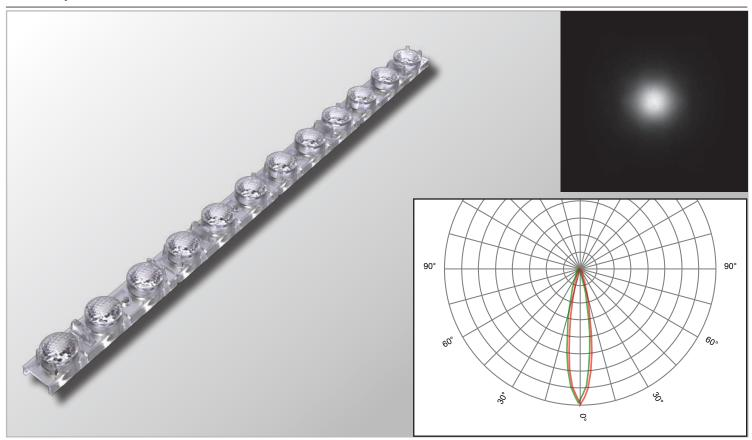
Dimensions	Type of fixing	Material	Beams	LED
295.05mm x 16.04mm side - 9.50mm height	Screw Fixing: Assembly with 4 pcs of M3 screws	PMMA	<ul> <li>Full angle at 50% from maximum: ~ 15°</li> <li>Full angle at 10% from maximum: ~ 31°</li> </ul>	12 mid-power 3030 LEDs, ~ 135 Lumen each



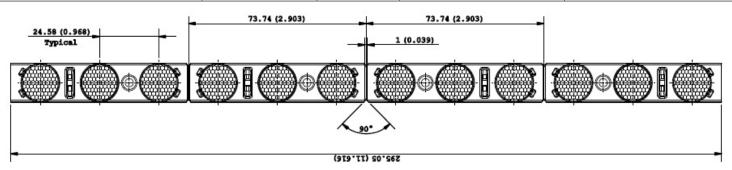


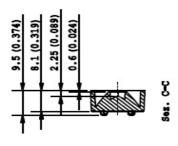


# **VENUS/ME - Medium Beam**



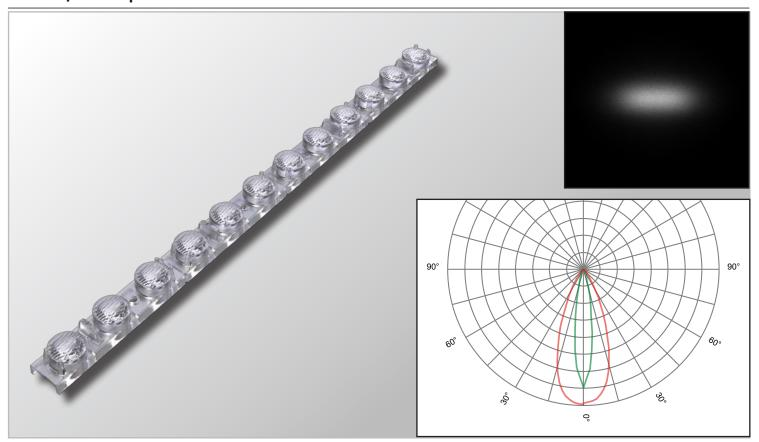
Dimensions	Type of fixing	Material	Beams	LED
295.05mm x 16.04mm side - 9.50mm height	Screw Fixing: Assembly with 4 pcs of M3 screws	РММА	<ul> <li>Full angle at 50% from maximum: ~ 20°</li> <li>Full angle at 10% from maximum: ~ 40°</li> </ul>	12 mid-power 3030 LEDs, ~ 135 Lumen each



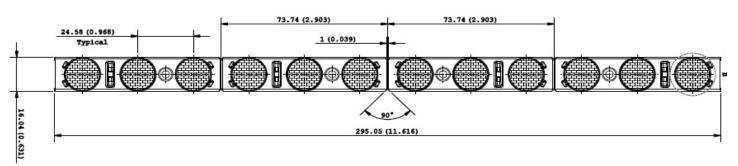


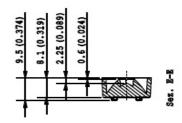


# **VENUS/EL - Elliptical Beam**



Dimensions	Type of fixing	Material	Beams	LED
295.05mm x 16.04mm side - 9.50mm height	Screw Fixing: Assembly with 4 pcs of M3 screws	РММА	<ul> <li>Full angle at 50% from maximum: ~ 30°</li> <li>Full angle at 10% from maximum: ~ 53°</li> </ul>	12 mid-power 3030 LEDs, ~ 135 Lumen each

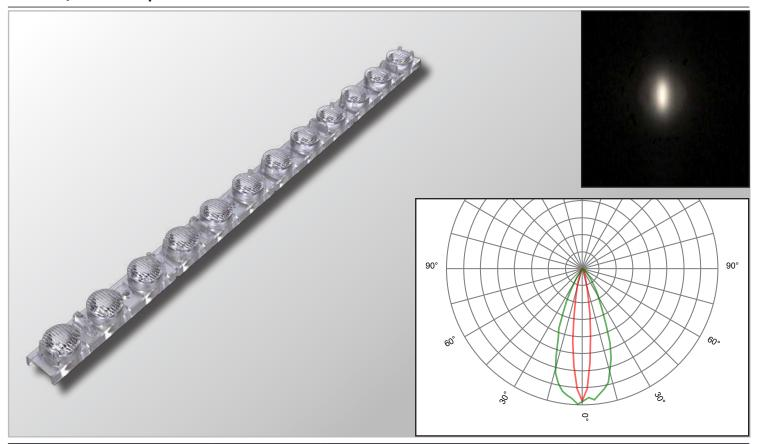




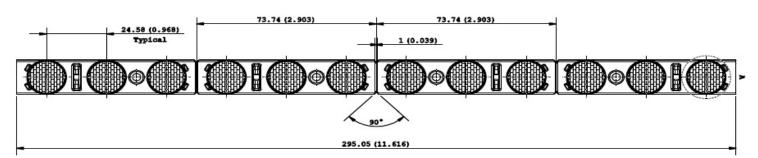


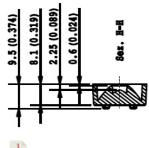


# **VENUS/EL90 - Elliptical Beam**



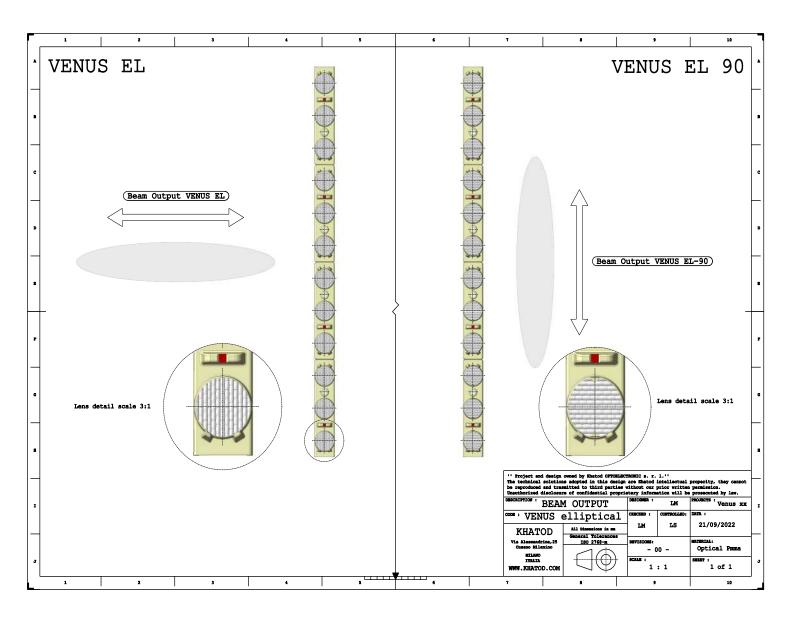
Dimensions	Type of fixing	Material	Beams	LED
295.05mm x 16.04mm side - 9.50mm height	Screw Fixing: Assembly with 4 pcs of M3 screws	РММА	<ul> <li>Full angle at 50% from maximum: ~ 30°</li> <li>Full angle at 10% from maximum: ~ 53°</li> </ul>	12 mid-power 3030 LEDs, ~ 135 Lumen each







# **Venus Elliptical Output**






### Sample Kit - KITVENUS

### Sample Kit available with:

- VENUS/NA Narrow Beam. 1 piece
- VENUS/ME Medium Beam. 1 piece
- VENUS/EL Elliptical Beam. 1 piece
- VENUS/EL90 Elliptical Beam. 1 piece
- KFP60 LED module with 12 SAMSUNG LM302D LEDs (only for testing purposes). 1 piece
- Packaging Cardboard: Size (L\*W\*H) 30\*20\*10 cm





### KFP60 - PCB for Testing

To make Venus lenses testing easier for the customers, Khatod has created a ready-to-use PCB: KFP60. PCB diagrams and photos are shown below.

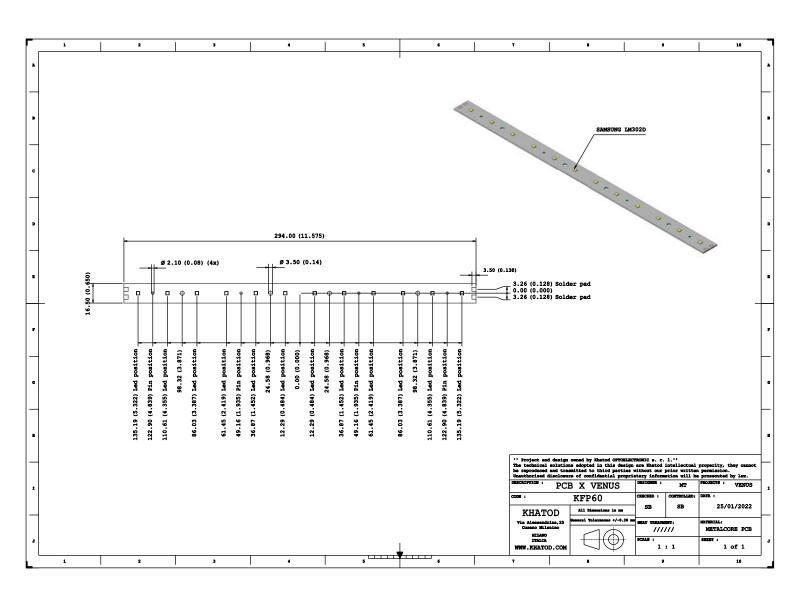


#### KFP60

Example using 12 Samsung LM302D LEDs

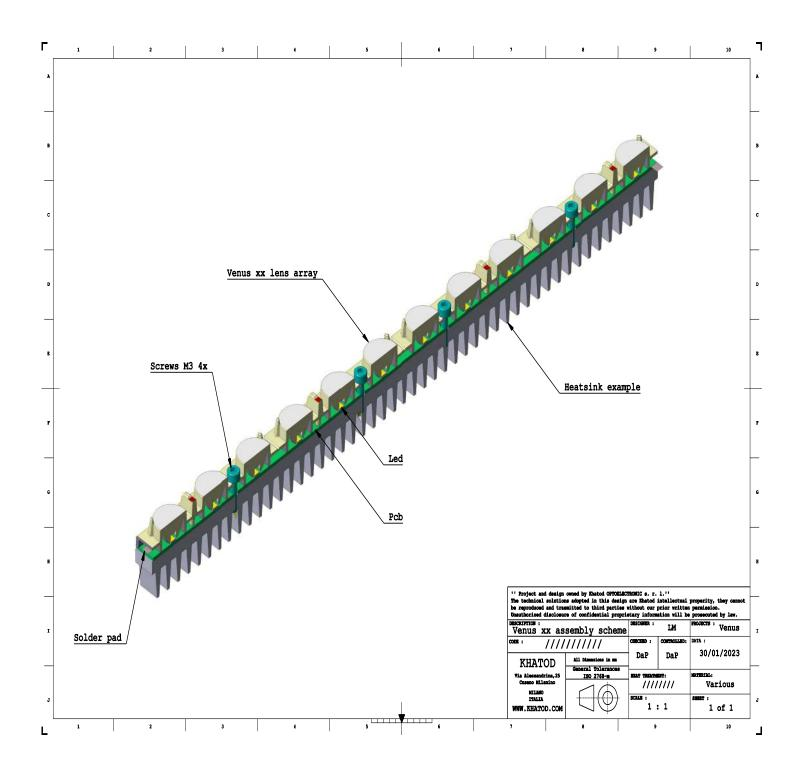
~ 135 Lumen each

~ 36 V, 300 mA





## **Assembly Specifications**





# **Packaging**

Š	ltem	Quantity	Total Parts	Size (L*W*H)	G.W.
	Skinpacked Cardboard	20 pcs per Skinpacked Cardboard	20 pcs	-	-
	Outer Box	8 Skinpacked Cardboard per Outer Box	160 pcs	50*38*15 cm	5.0 Kg



8 Skinpacked Cardboard 20 Modules each



8 Skinpacked Cardboard / Outer Box



#### **Materials**

Material	Temperatures
PMMA	-40° / + 90°C
Temperature resistance: long-term exposure	-40° / + 85°C
Temperature resistance: short exposure	up to + 90°C

#### **Tests**

The present document is an internal document showing the tests carried out by Khatod in its laboratory.

The tests, photos and videos presented in this document are made available for demonstration purposes only. Khatod, with its laboratory, is not a certification body.

If customers need thermal accredited certifications, they have to apply to the appointed Certification Bodies, under their sole care and responsibility.

Test		Link
Climatic Test	LiftC.	Click here

#### Notes:

• The optical values shown are the result of optical simulations carried out with LIGHTOOLS, ASAP and ZEMAX software systems. The optical simulations are carried out on the basis of the typical values provided in the LED manufacturers' official datasheets. The photometric analysis has been carried out on physical samples. On request, by supplying your PCB, we can provide the measurement photometric file.

#### **Use and Maintenance**

- DO NOT HANDLE OR INSTALL LENSES WITHOUT WEARING GLOVES, SKIN OILS MAY DAMAGE LENS OR LIGHT TRANSMISSION;
- CLEAN LENSES WITH MILD SOAP AND WATER AND A SOFT CLOTH;
- 3. DO NOT USE ANY COMMERCIAL CLEANING SOLVENTS ON LENSES.

#### Disclaimer

Please note that flow lines and weld lines on the external surfaces of the lenses are acceptable if the optical performance of the lens is within the specifications.

Should you require further information, please contact Khatod for advice. All lens testing must be subject to identical conditions as Khatod test condition. Khatod Optoelectronic, Milan, Italy, manufactures lenses for LEDs. Any other use of the lens shall void our liability and warranty. The lenses are an inert component to be used in the manufacture of

various products. Our warranty and liability are limited only to the manufacture of the lens. You may not modify, copy, distribute reproduce, license or alter the lens and related materials of Khatod. Khatod does not warrant against damages or defects arising out of the use or misuse of the products; against defects or damage arising from improper installation, or against defects in the product or in its components. No warranty of any kind, expressed or implied, is made regarding the safety of the products. The entire risk as to the quality or performance of the product is with the buyer. In no event

shall Khatod be liable for any direct, indirect, punitive, incidental, special, consequential damages, or any damages whatsoever arising out of or connected with the use or misuse of the product. Khatod shall not have any obligation with respect to the product or any part thereof, whether based on contract, tort, strict liability or otherwise. Buyer assumes all risks and liability from use of the product. The laws of Milan, Italy govern this product warranty and liability and you hereby consent to the exclusive jurisdiction and venue of courts in Milan, Italy in all disputes arising out of or relating to the use of this product. Production, marketing, distribution, sale of these products as well as their possible modifications and variations are only exclusive right of Khatod Optoelectronic. No company can perform any of these actions without written permission released by Khatod Optoelectronic. The information contained in this document is proprietary of Khatod Optoelectronic and may change without notice.

REPRODUCTION PROHIBITED.